



Evo® Affinity 25G - Residential



SHORT FORM SPECIFICATIONS:

The Evo Affinity 25G has a 25" (635mm) diameter black seasoned steel cook surface heated underneath by inner and outer gas tube burners. Foods can be prepared directly on the cooksurface, and pots and pans may be used as in traditional stove top cooking (either separately or simultaneously). Surface temperatures range from 225°F to 525°F (121°C to 274°C) from the center to the outside edge. Operating on either Natural Gas or Propane LP Gas, the Affinity 25G Cooktop is an ideal solution for creating a social cooking space in your outdoor kitchen.

Optional Accessory



25G Trim Kit Countertop Cutout 11-0126-ATK



Vinyl CoverFor Protection 12-0106-25G

Drop-In Gas Cooktop

OUTDOOR

Circular Flattop Grill Designed To Create A Social Cooking Space In Residential Outdoor Kitchens

- 25" (635mm) circular black seasoned steel cooking surface.
- Two temperature zones between inner and outer surface.
- Variable temperatures 225°F to 525°F (121°C to 274°C).
- With LP Propané gas 27,600 BTUs.
- With Natural Gas, 31,600 BTUs.
- Knobs separately control inner and outer burners.
- Electronic push button ignition.
- Natural Gas standard, and LP Propane gas option.

Designed For Custom Outdoor Kitchens

- Drop-in installation required.
- Install directly to metal, or to combustible cabinet construction with 3/8" min. clearance.
- Install to end base or right angle counter configurations.
- Circular cook surface and radius control panel opens design possibilities.

Easy Operation, Easy Maintenance, Easy Cleanup

- Cooking techniques: sauté, braise, flattop (plancha) grilling, deep fry, pan fry, roast, poach, steam, toast.
- Cook surface is extremely durable and easy to clean.
- Stainless steel burners are protected against spill overs.
- Stainless steel drip pan surrounds cook surface with forward spillover slots to dual spill collection trays.
- Spill collection trays are located in doors at each outward side of control panel.

Data

	Model	Cook Surface	Dimensions		BTU	Net	Ship
			Н	W	Rate	Weight	Weight
	10-0095	25 Inches	11 3/8" 289mm	32 3/16" 817mm	NG 27,600 LP 31,600	97 lbs 45 kg	177 lbs 80.2 kg

Due to ongoing product improvement, specifications are subject to change without notice.







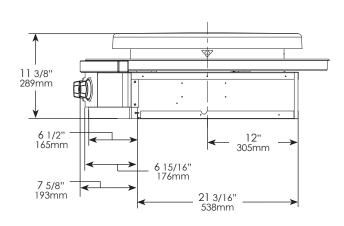


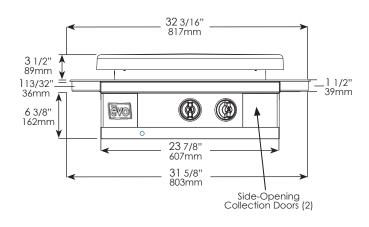


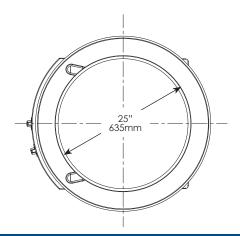
Model#

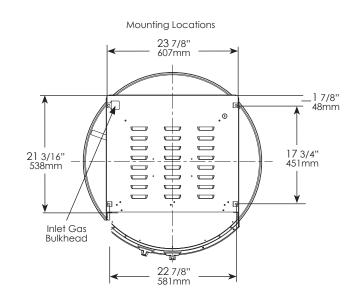
10-0095

Evo® Affinity 25G - Residential









INSTALLATION REQUIREMENTS

Cooking surface must be installed level.

Outdoor installation with minimum 36" (914mm) to adjacent combustible construction extending above the top of the appliance and 12"(605mm) from sides and back.

NATURAL GAS CONNECTION

OPERATING PRESSURE

No regulator, connect to an outlet pressure of 7" water column. INLET / SUPPLY CONNECTION

1/2" FNPT. 12' Hose with 1/2" FNPT Quick Disconnect Supplied. 1/2" NPT to 3/8" Flare supplied.

BTUs: 27,600

CONNECTION LOCATION Gas pipe right rear chassis.

WEIGHT

BTUs: 31,600

NET: 97 lb EST. (45 kg)

CONNECTION LOCATION

Gas pipe right rear chassis.

LP PROPANE CONNECTION

INLET / SUPPLY CONNECTION

1/2" NPT to 3/8" Flare supplied.

OPERATING PRESSURE

CRATE DIMENSIONS: 42" x 42" x 24" (1066mm x 1066mm x 610mm)

Regulator is set for an outlet pressure of 11" water column.

1/2" FNPT Inlet. 5' Hose & Regulator with QCC1 Supplied.

DIMENSIONS

MAXIMUM (H X W)

11 3/8" x 32-3/16" (289mm x 817mm)

COOK SURFACE

25" diameter (605mm)

STANDARD FEATURES

- 25" circular black seasoned steel cook surface over dual independent manually controlled gas burners.
- 2 removable spill over trays contained in front doors.
- Electronic push button ignition.
- Stainless steel lid.
- Mounting brackets included.

SHIP: 177 lb EST (80.2 kg)

ACCESSORIES INCLUDED

- Professional grill surface cleaning kit (3M brand) Includes handle, cook surface cleaning pad and screen.
- 2 stainless steel spatulas and 1 stainless steel scraper.
- Owner's Manual, Use and Care Instructions & Evo Color Illustrated Cookbook.